

### CITY OF DIXON PARKS AND RECREATION MASTER PLAN UPDATE

#### PROJECT INTRODUCTION

Parks and Recreation Commission Meeting August 23, 2022

## AGENDA

LPA

Project Introduction – Project Objectives

Project Scope & Schedule

Preliminary Planning

Project Review / Committee

Next Steps

## PROJECT INTRODUCTION - OBJECTIVES





## Community Based Needs Assessment & "Gap Analysis"

Develop collaborative vision for the ways Dixon will implement future recreation facilities and programs that meet the needs of the community

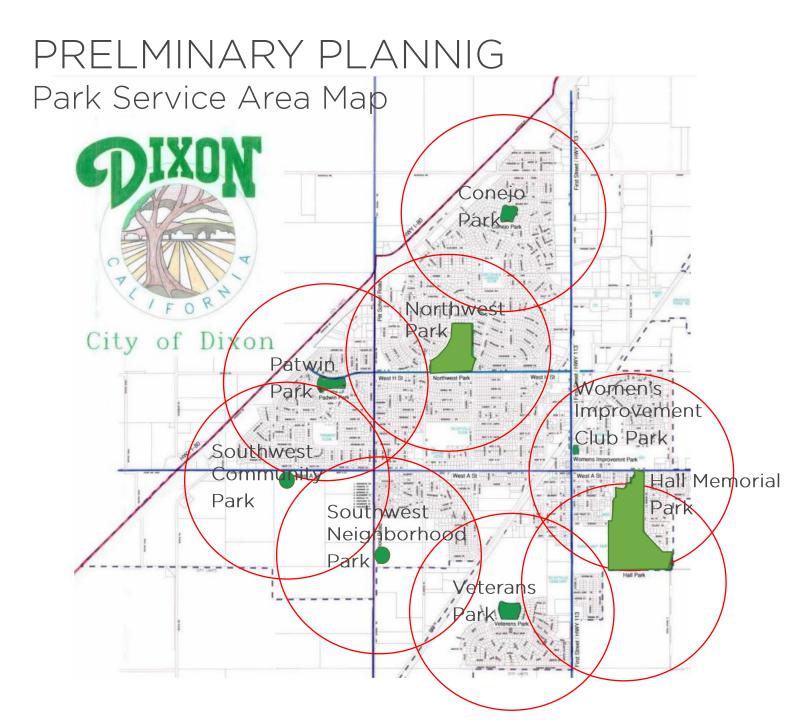
 Needs expressed by the community outreach process
Sports leagues team sizes and participation rates
Benchmarking neighboring communities
Anticipated growth in the population and changes in demographics

## PRELIMINARY SCHEDULE

- Kickoff Meeting Plan the Plan
- Inventory Existing Facilities & Programs
- Trends & Standards Analysis
- Gather & Assess Community Needs
- Conceptual Park Diagrams & Costs
- Fee Nexus Study & Funding Strategies
- Goals, Objectives & Policies
- Operation & Management Plan
- Draft Plan & Adoption Process



- January-April 2023
- January-April 2023
- February-April 2023
- April-May 2023









#### PRELIMINARY PLANNING Dixon Park System

Table D					
	Acreage				
Existing Facilities	, in the second s				
Neighborhood Parks					
Patwin	4.93				
Conejo	3.61				
Veterans	5.00				
Hall Memorial (portion)	3.00				
Northwest (portion)	4.00				
Community Parks					
Hall Memorial (remainder)	54.80 <sup>1</sup>				
Northwest (remainder)	18.53				
Other Parks					
Women's Improvement Club	.65				
Linear park	1.75 <sup>2</sup>				
Subtotal, Existing Facilities	96.27				
Planned Facilities					
Neighborhood Parks					
Southwest Neighborhood	3.0				
Southwest Community	4.6				
Community Parks					
Southwest community	15.4				
Subtotal, Planned Facilities	23.0				
Total Acreage at Build Out	119.27				
Projected Population at Build Out	25,719				
Acres per 1,000 persons	4.6				
Acres needed to meet 5 AC goal (128.6 total)	9.33				


Notes: 1. Includes former owl habitat. 2. Does not include 3.5- acre pathway.

PARKS	2014		2022
Existing Facilities	Qty	Acres	Acres
Neighborhood Parks	5	20.54 ac	20.54 ac
Community Parks	2	73.33 ac	79.67 ac
Other Parks	2	2.4 ac	3.11 ac
Facilities constructed since 2014: Hall Park Expansion Downtown Plaza Southwest Neighborhood Park			6.34 ac .71 ac 2.2 ac
Subtotal Existing Park Land			112.57 ac
Planned Facilities: Southwest Phase 1 NH Park Southwest Phase 2 NH Park Southwest Phase 3 NH Park Southwest Community Park	1 1 1	2.6 ac 3.6 ac 2.8 ac 21.4 ac	

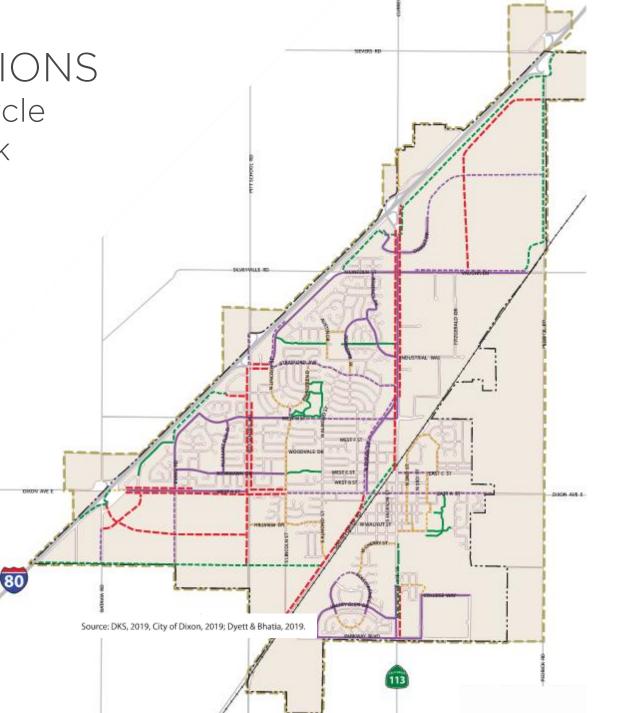




#### EXISTING CONDITIONS Existing & Planned Bicycle and Pedestrian Network



- ----- Railroad
- ---- Dixon City Limit
- — Sphere of Influence



LPA

#### PRELMINARY PLANNING Trends in Recreation Facilities & Programs



amphitheater sports tournament plaza community lawn



playgrounds pickleball bocce table tennis dog park tot lots



soccer/football/lax baseball softball basketball volleyball tennis golf



greenbelts overlooks gardens topographic features



adjacent social spots plaza patios picnic shade structures food trucks fire pits bbq

#### PRELMINARY PLANNING Trends in Community Connections





walking/jogging track exercise circuit



bike trail multi-use trail nature trail creek trail rails to trails/bridges plaza roundabout town entry gateway trailhead



promenade linear park pedestrian mall

#### PRELMINARY PLANNING Trends in Aquatics





slides wading pool splash pads lazy river wellness & fitness

> open lap swim master's swim training water aerobics

training classes parent + me swim camp certifications safety

earn



spectator seating water polo diving swim meets

#### PRELMINARY PLANNING Trends in Recreation Center Planning





group exercise demonstration kitchen teen room gaming community room kids zone seniors zone



gymnasium Indoor running track rooms/storage cycling studio functional fitness/trx lockers rooms personal training training/pt gymnastics

trair



entry lobby administration suite storage restrooms fitness equipment concessions/smoothie bar

#### PRELMINARY PLANNING Benchmarking - Sample

	Par Significant	Oange Jino longer weed	Parente	Golera	Kords Lings	emore 4.	El Cijon & Partin & P	Woodang District	Rosemile	Bres
1 facility per	20,000	20,000	32,000	20,000	30,000	25,050	20,000	20,000	1 ~ 1	23,381
1 facility per	6,500	5,000	52,000	6,250	4,000	5,850	5,000	6,500		5,586
1 facility per	5,000	12,000	5,000	12,700	10,000	39,300	5,000	4,500		11,688
1 mile per				2,450		3,250	3,000	8,000		4,175
1 facility per	5,000	na	na		5,000			8,500		6,167
1 facility per	28,600	13,000	na		30,000	3,950				18,888
1 facility per	50,000	50,000	80,000	e e	75,000		50,000	50,000		59,167
1 facility per	10,000	na	na	1			10,000			10,000
1 facility per	30,000	na	32,000		20,000	39,300		20,000		28,260
1 facility per	5,000	5,000	13,000	2,650	5,000	5,800	5,000	2,000		5,431
1 facility per	15,000							20,000		17,500
1 facility per	10,000	2,500	4,000	1,025	8,000	3,950	10,000	5,000		5,559
1 facility per	5,000	4,500	na	7,750	12,000	13,050	5,000	8,000	1	7,900
1 facility per	2,000	5,000	5,000		5,000		2,000	4,000		3,833
1 facility per	5,000	5,000	10,000		107140			5,000		6,250
1 mile per				2,300		3,800	3,000	8,000		4,275
					2.3		3.5	3.5	8	6.68
					4		5	6	9	7
		139,919	95,607	31,116	68,229	86,493	102,894	57,552	135,329	41,351



Name

Golf

Aquatic Center/Pools\* Baseball Fields Basketball Courts Bicycle Paths

Football Fields

Senior Center Soccer Fields Softball Fields Tennis Courts Volleyball (Sand) Walking/Jogging Paths Built Parks/1000 pop Goal Parks /1000 pop

Population

**Group Picnic Area** 

**Community Meeting Rooms** 

Gymnasium/Indoor Basketball Playground Apparatus

#### PRELMINARY PLANNING Current Facility Needs - Sample

Facility	Rate	Brea Facility Need Ratio	Current Needs at Current Population 41351		Current Inventory	Current Surplus or (Deficit)
			41351			
Aquatic Center/Pools*	1 facility per	23381	1.8	11053	4829	(6,224.0)
Baseball Fields	1 facility per	5586	7.4		11	3.6
Basketball Courts	1 facility per	11688	3.5		19	15.5
Community Meeting Rooms	1 facility per	6167	6.7		14	7.3
Football Fields	1 facility per	18888	2.2		2	(0.2)
Golf	1 facility per	59167	0.7		1.5	0.8
Group Picnic Area	1 facility per	10000	4.1		20	15.9
Gymnasium/Indoor Basketball	1 facility per	28260	1.5		1	(0.5)
Playground Apparatus	1 facility per	5431	7.6		21	13.4
Senior Center	1 facility per	17500	2.4		1	(1.4)
Soccer Fields	1 facility per	5559	7.4		10	2.6
Softball Fields	1 facility per	7900	5.2		5	(0.2)
Tennis Courts	1 facility per	3833	10.8		4	(6.8)
Volleyball	1 facility per	6250	6.6		3	(3.6)
Bicycle Paths	1 mile per	4175	9.9		6	(3.9)
Walking/Jogging Paths	1 mile per	4275	9.7		12	2.3

LPA

#### PRELMINARY PLANNING Future Facility Needs - Sample

Facility	Rate	Brea Facility Need Ratio	Current Needs at Current Population 41351		Current Inventory	Current Surplus or (Deficit)	Future Needs at Buildout Population		Future Anticipated Surplus or (Deficit)
			41351				46456		
Aquatic Center/Pools*	1 facility per	23381	1.8	11053	4829	(6,224.0)	2.0	12418	(7,589.0)
Baseball Fields	1 facility per	5586	7.4		11	3.6	8.3		(3.3)
Basketball Courts	1 facility per	11688	3.5		19	15.5	4.0		9.0
Community Meeting Rooms	1 facility per	6167	6.7		14	7.3	7.5		6.5
Football Fields	1 facility per	18888	2.2		2	(0.2)	2.5		0.5
Golf	1 facility per	59167	0.7		1.5	0.8	0.8		0.7
Group Picnic Area	1 facility per	10000	4.1		20	15.9	4.6		6.4
Gymnasium/Indoor Basketball	1 facility per	28260	1.5		1	(0.5)	1.6		0.4
Playground Apparatus	1 facility per	5431	7.6		21	13.4	8.6		4.4
Senior Center	1 facility per	17500	2.4		1	(1.4)	2.7		(1.7)
Soccer Fields	1 facility per	5559	7.4		10	2.6	8.4		(1.4)
Softball Fields	1 facility per	7900	5.2		5	(0.2)	5.9		3.1
Tennis Courts	1 facility per	3833	10.8		4	(6.8)	12.1		(8.1)
Volleyball	1 facility per	6250	6.6		3	(3.6)	7.4		(3.4)
Bicycle Paths	1 mile per	4175	9.9		6	(3.9)	11.1		(6.1)
Walking/Jogging Paths	1 mile per	4275	9.7		12	2.3	10.9		(5.9)
Additional Items:									
Multigenerational Wellness Comm	unity/Rec Center								
Bocce									
Splashpad									
Pickleball									
Plaza									
Amphitheater									

## LPA

## NEXT STEPS

- Complete Stakeholders Meetings Summary
- Collect Sports Organization Questionnaires
- Focus Group Meetings Scheduled for September
- Schedule Community Workshops



# Changing Lives by Design™